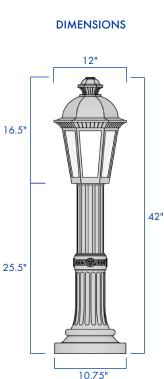
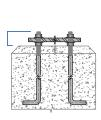


Job Name: **Client Name** Job Location: Quote: Quote Date: Type: **CAST ALUMINUM MANUFACTURED BOLLARD**

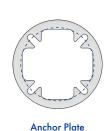






ANCHORAGE

Anchor Bolt Bolt Projection 3.25" - 3.75"



10" Diameter 7" B.C.D.

DESCRIPTION

AV POLES & LIGHTING

Toll Free: (844) 770-AVPL Fax: (661) 945-2764

43827 Division St. Lancaster, CA 93535

sales@avpltg.com

www.avpltg.com

An outstanding traditional design and authentic appearance that is suitable for a variety of lighting applications. The CA-MB series by AV Poles and Lighting is ideal for courtyards, pathways, and all low level lighting applications.

FEATURES

- Round extruded and cast aluminum construction
- Stainless steel hardware Acrylic injection molded lenses with smooth clear or opal finish. Dark sky/full cutof 0-10V dimmable driver .

- 10-20KV surge protection
- ٠
- IP67 rated modules 5 year warranty Up to 130+ Lumens Per Watt output Low maintenance cost with lifetime >54,000 hrs Field-rotatable module has multiple lighting distribution options with optical lens transmittance up to 96%
- Vandal resistant silicone molded optic won't turn brittle or yellow over time, and is heat resistant up to 200°C.
- Anchor bolts are fabricated from hot-rolled carbon steel bar with minimum yield strength of 55,000 PSI. Bolts are fully galvanized and conform to ASTM-F1554 A55. Each bolt is furnished with two hex nuts and two flat washers.
- TGIC thermoset polyester powder coat finish is electrostatically applied at a 3.0 mil nominal thickness. A five stage metal pre-treatment process and sealer provide maximum corrosion resistance. The powder top coat is baked in excess of 400 degrees for supreme endurance.



ORDERING INFORMATION

AVP	L																
	BOL	LLARD	н	EIGHT	WAT	AGE	COLOR	TEMP	VOLTAGE		OPTICS		LENS		FINISH	OP	IONS
	CA	A-MB		42"	18 350		300 WARM		120-277V VOLTAGE SENSIN	1G		CL	CPA EAR PATTERN ACRYLIC		rk bronze		SE-SIDE HIELD
					25 525		400 NEUTRAI		347-480V VOLTAGE SENSIN	IG	ڦ	v	WA* VHITE ACRYLI	с	BLACK		TOCELL TTON
					35 700		500 COOL				TYPE III				WHITE		
					55 1050										GREY		
											TYPE IV				GREEN		
											9						
											TYPE V						
											٠						
											CONTACT FACTOR FOR FULL LUMEN OUTPUT CHART	1	* APPLY LLF OF 0% TO LUMEI DUTPUT CHAR	N ALI	. RAL COLORS AVAILABLE		
						LU	MEN	101	JTPUT (CH	ART						
		18W	25W	35W	55W			18W	25W	35W	55W			18W	25W	35W	55W

23 VV 525mA 700mA 23 VV 525mA 1050mA 350mA 525mA 700mA 1050mA 350mA 1050mA 350mA 700mA 5 က 4 2,983 5,680 6,028 3,218 6,125 Type V 2.147 4,177 Type V 2.279 3,165 4.432 Type V 2.315 4,504